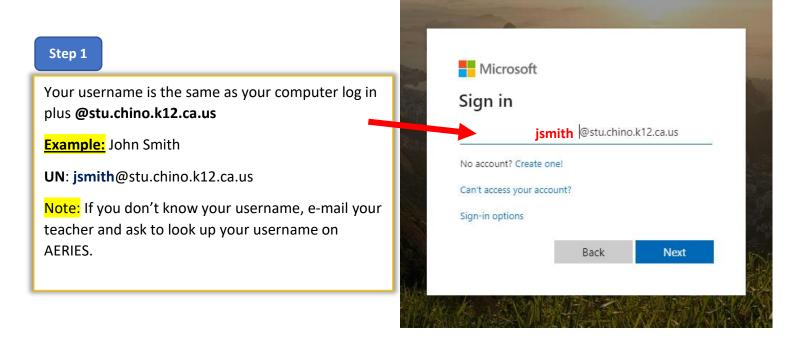
CHINO HIGH STUDENT ONLINE ACCESS

To access school E-mail:

Visit: https://www.office.com/ click on sign in

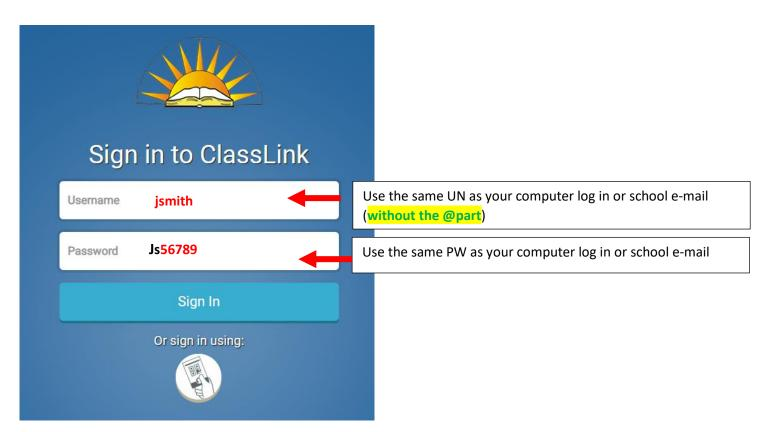


Step 2	Microsoft
Your password is the same as your computer log in /password	jsmith@stu.chino.k12.ca.us
Example: John Smith with student ID 123456789	Enter password
Username: jsmith@stu.chino.k12.ca.us	Password Js56789
Password: Js56789	Forgot my password
	rorgot my password

Sign in

Access ClassLink:

From your Internet browser visit: <u>https://launchpad.classlink.com/chino</u>



To access Chino High Teacher's Classroom website:

- 1. Visit: https://www.chino.k12.ca.us/Domain/37
- 2. Click on CLASROOMS tab then click on the teachers' name to see their classroom page.



Access Google Classroom



If the system asks to log in to Gmail use the School District student account:

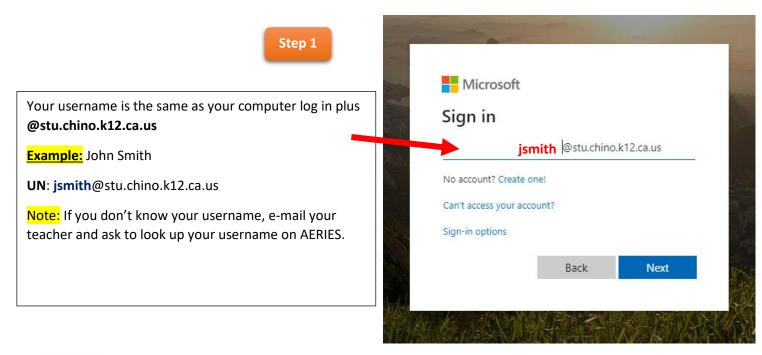
Google Sign in Use your Google Account	Google Hi John jsmith @stu.chino.k12.ca.us
Email or phone jsmith @stu.chino.k12.ca.us Forgot email?	Enter your password Js56789 ©
Not your computer? Use Guest mode to sign in privately. Learn more	Forgot password? Next
Create account Next	

How to install Microsoft Office Applications in your home computer.

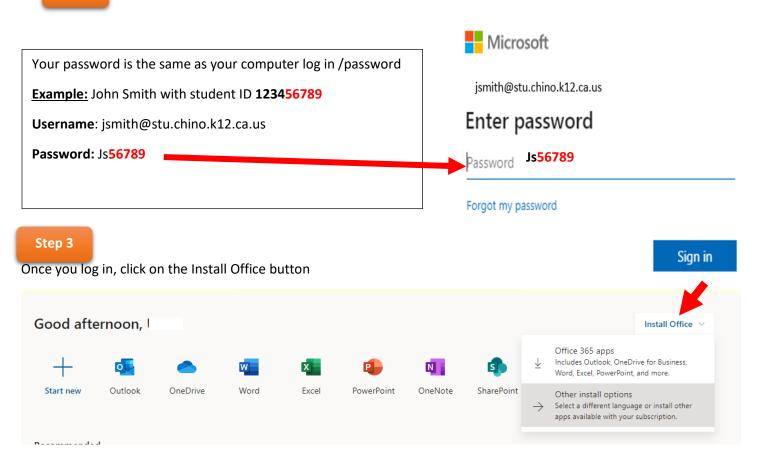
(Full version)



Visit: <u>https://www.office.com/</u> click on sign in

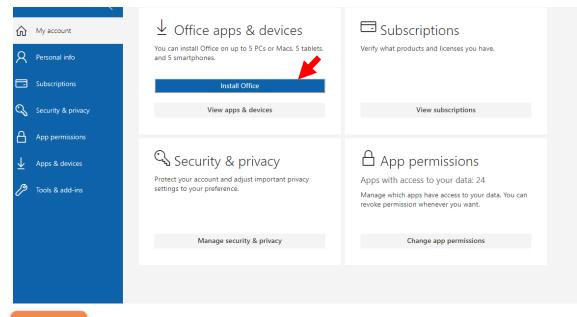


Step 2



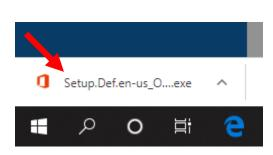


Click on Install Office



Step 5

Click on the lower left corner of your screen and run the setup.



Setup	Ves	1 Office
1 Click Open	2 Say "yes"	3 Stay online
Click the Setup file at the bottom of the screen.	Click Yes to start installing.	Downloading all of Office might take a while.
Close <u>Need help installing?</u>		